

Effect of Zingiber officinale Rhizome Powder on Fasting Blood Sugar Levels and HbA1c in Type 2 Diabetes **Mellitus Patients: A Meta-Analysis**

Fajar Novianto¹⁾, Didik Gunawan Tamtomo²⁾, Hanung Prasetya³⁾

¹⁾Masters Program in Public Health, Universitas Sebelas Maret ²⁾Faculty of Medicine, Universitas Sebelas Maret ³⁾Study Program of Acupuncture, Health Polytechnics, Ministry of Health Surakarta

ABSTRACT

Background: Diabetes mellitus (DM) type 2 is the most common type of diabetes caused by insulin resistance and relative deficiency of insulin secretion. Several studies have shown inconsistent results regarding the effect of Zingiber officinale powder in patients with type 2 DM. As a result of these inconsistencies, researchers are compelled to prove the effect of Zingiber officinale powder on fasting blood sugar (GDP) and HbA1c levels in type 2 DM patients through a meta-analysis study.

Subject and Method: This study is a meta-analysis of a number of randomized controlled trials. The articles were obtained from the PubMed, Science Direct, Springerlink and Google Scholar databases published in 2012-2022. The search articles were carried out by considering the feasibility of the criteria determined using the PICO model. Population: type 2 DM patients, Intervention: Zingiber officinale rhizome powder, Comparison: placebo, Outcome: GDP and HbA1c levels. The keywords used are "Zingiber officinale" OR "Zingiber" OR "Z. officinale" OR "Ginger" AND "Fasting blood glucose" AND "HbA1c" OR "A1c" OR "Glicemic" OR "Glucose" OR "Diabetes Mellitus" OR "type 2 diabetes mellitus" AND "Randomized Controlled Trial". Article selection with PRISMA flow diagram. Analysis of articles using the Revman 5.3 application.

Results: A total of 11 articles were reviewed in this study. Analysis of 11 articles showed that administration of Zingiber officinale rhizome powder could significantly reduce GDP levels in type 2 DM patients (Standardized Mean Difference (SMD)= -0.79; 95% CI= -1.32 to -0.26; p= 0.004). Analysis of 10 articles showed that administration of Zingiber officinale rhizome powder could significantly reduce HbA1c levels (SMD = -0.38; 95% CI= -0.55 to -0.22; p<0.001).

Conclusion: Zingiber officinale rhizome powder can significantly reduce GDP and HbA1c levels in type 2 DM patients.

Keywords: Zingiber officinale, diabetes mellitus tipe 2, GDP, HbA1c

Correspondence:

Fajar Novianto. Masters Program in Public Health, Universitas Sebelas Maret. Jl. Ir.Sutami No.36, Surakarta, Central Java, Indonesia. Email: dr.fajarnovianto@gmail.com.

Cite this as:

Novianto F, Tamtomo DG, Prasetya H (2022). Effect of Zingiber officinale Rhizome Powder on Fasting Blood Sugar Levels and HbA1c in Type 2 Diabetes Mellitus Patients: A Meta-Analysis. Indones J Med. 07(01): 39-50. https://doi.org/10.26911/theijmed.2022.07.01.05.

BACKGROUND

Diabetes mellitus (DM) is a heterogeneous metabolic disorder whose main finding is chronic hyperglycemia. Causes include impaired insulin secretion or impaired insulin effect or both (ADA, 2010; Petersmann et al., 2019). DM disease is divided into four types based on the cause, namely type 1 DM, type 2 DM, DM due to pregnancy (gestational), and other types of DM (PERKENI, 2019). Diabetes mellitus (DM) type 2 is the most common type of diabetes caused by

insulin resistance and a relative deficiency of insulin secretion (Solis-Herrera et al., 2018).

The global diabetes prevalence in 2021 is around 10.5% (536.6 million people) and will increase to 11.3% (642.7 million) in 2030 and 12.2% (783.2 million) in 2045. According to data from the International Diabetes Federation (IDF) in 2021, Indonesia ranks fifth among countries with the highest number of DM sufferers, namely 19.5 million (IDF, 2021; Ministry of Health, 2020). Based on the 2018 Basic Health Research (Riskesdas) the prevalence of DM in Indonesia based on a doctor's diagnosis at the age of 15 years was 2%, an increase of 0.5% compared to Riskesdas in 2013 (Kemenkes RI, 2019).

Diabetes is a leading cause of blindness, kidney failure, heart attacks, strokes and lower limb amputations. Between 2000 and 2016, there was a 5% increase in premature death from diabetes. In 2019, diabetes was the ninth leading cause of death with an estimated 1.5 million deaths directly attributable to diabetes (WHO, 2021).

Diagnosis of diabetes mellitus can be confirmed by checking fasting blood sugar (GDP) and HbA1c. The patient was diagnosed with DM if the GDP level was 126 mg/dl or the HbA1C level was 6.5%. DM management by implementing a healthy lifestyle and administering anti-diabetic drugs (OAD) or insulin (PERKENI, 2019). The use of natural ingredients such as ginger rhizome (Zingiber officinale) also has the potential to be used for the management of DM.

Zingiber officinale is commonly known as ginger. According to the botanical classification, Zingiber officinale belongs to the Zingiberaceae family originating from Southeast Asia. The rhizome of Zingiber officinale is often used as a spice throughout the world for culinary and medicinal purposes. Zingiber officinale has been widely used in Chinese medicine, Ayurveda, and has com-

plemented centuries-old herbal therapies for various ailments. Ginger powder contains compounds that are useful in controlling blood sugar levels in type 2 DM patients, including gingerol, shogaol, paradol, zingerone, dehydro-10-gingerdione, terpenoids, and flavonoids. Ginger can reduce the activity of -amylase and -glucosidase enzymes in the digestive tract so that sugar absorption decreases. Ginger has antioxidant properties in inhibiting ROS (Reactive Oxygen Species) so that it can prevent damage to pancreatic beta cells. Ginger can inhibit insulin resistance and reduce the homeostatic index of the assessment model for insulin sensitivity (HOMA) and increase the quantitative insulin sensitivity check index (QUICKI) index (Akash et al., 2015).

According to El Gayar's research on 80 DM patients in a randomized controlled trial, it proved that Zingiber officinale can reduce fasting blood sugar levels and HbA1c levels compared to the control group. The results showed that the use of Zingiber officinale powder as much as 1.8 grams for 8 weeks significantly reduced fasting blood sugar (p<0.001) and HbA1C (p<0.001). So it can be said that Zingiber officinale is considered a safe and effective antidiabetic adjuvant (El Gayar et al., 2019).

Mahluji in his study of 58 DM patients in a randomized controlled trial found different results. According to Mahluji's research, giving 2 grams of Zingiber officinale powder for 8 weeks did not significantly affect fasting blood sugar levels (p=0.424) and HbA1c levels (p=0.664) compared to the control group. So that giving ginger to DM patients is less useful and further research needs to be done (Mahluji et al., 2013).

Based on the above research showing the inconsistency of research results on the effect of Zingiber officinale rhizome in DM patients, the authors are interested in knowing more about the effect of Zingiber officinale rhizome powder on GDP and HbA1c levels in type 2 DM patients through a meta-analysis study.

SUBJECTS AND METHOD

1. Study Design

This is a systematic review and meta-analysis. The articles used in this study were obtained from several databases including PubMed, Science Direct, Springerlink and Google Scholar. The keywords to search for articles were as follows: "Zingiber officenale" OR "Zingiber" OR "Z. officinale" OR "Ginger" AND "Fasting blood glucose" AND "HbA1c" OR "A1c" OR "Glicemic" OR "Glucose" OR "Diabetes Mellitus" OR "type 2 diabetes mellitus" AND "Randomized Controlled Trial".

2. Inclusion Criteria

The article is a full paper article with a Randomized Controlled Trial (RCT) design. The research subjects were type 2 diabetes mellitus who received Zingiber officinale powder intervention compared to placebo. The outcome of the study was fasting blood sugar or HbA1c. Articles published in English or Indonesian in 2012-2022.

3. Exclusion Criteria

Articles published in languages other than English or Indonesian. Study design is not an RCT. The study included patients with a diagnosis of type 1 DM, gestational DM, and diabetes due to other factors as subjects.

4. Variable Operational Definition

The search for articles was carried out by considering the eligibility criteria determined using the PICO (Population, Intervention, Comparison, Outcome) model. Population: type 2 DM patients, Intervention: Zingiber officinale rhizome powder, Comparison: placebo, Outcome: GDP and HbA1c levels.

Fasting blood sugar level is an examination of blood sugar levels after not consu-

ming at least 8 hours before the examination.

HbA1c level is a laboratory examination of HbA1c levels in blood plasma, carried out at least 8 weeks after the intervention.

Zingiber officinale powder is powder from the rhizome of Zingiber officinale which is processed in the form of capsules/tablets or other oral preparations.

5. Data Analysis

Data processing is carried out using the Review Manager application (RevMan 5.3) by calculating the effect size and heterogeneity which is a combination of study models and forms a meta-analysis of the final results.

RESULTS

The process of searching for articles through the journal database can be seen in Figure 1. Figure 2 shows the area where articles were taken according to the inclusion criteria. The articles obtained consisted of 11 articles whose research subjects came from Iran, Saudi Arabia, Egypt, and Brazil.

Critical appraisal of each study can be seen in Table 1. An overview of primary studies that meet the requirements for metaanalysis can be seen in Table 2. Assessment of the quality of the study using critical appraisal tools randomized controlled trial (RCT) published by CEBM University Of Oxford 2014:

a. Does the research address clearly focused statements/problems?

b. Is the Randomized Controlled Trial research method appropriate to answer the research question?

c. Are there enough subjects in the study to establish that the findings did not occur by chance?

d. Were subjects randomly allocated to the experimental and control groups? If not, could this be biased?

e. Are inclusion/exclusion criteria used?

f. Were the two groups comparable at the start of the study?

g. Were objective and unbiased outcome criteria used?

h. Are objective and validated measurement methods used in measuring the results? If not, were results assessed by someone who was not aware of the group assignment (ie was the assessment blinded)? i. Is effect size practically relevant?

j. How precise is the estimate of the effect? Is there a confidence interval?

k. Could there be confounding factors that have not been taken into account?

l. Are the results applicable to your research?

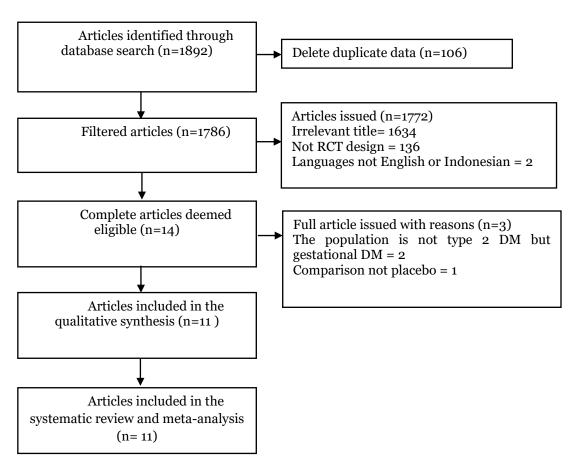


Figure 1: PRISMA Diagram

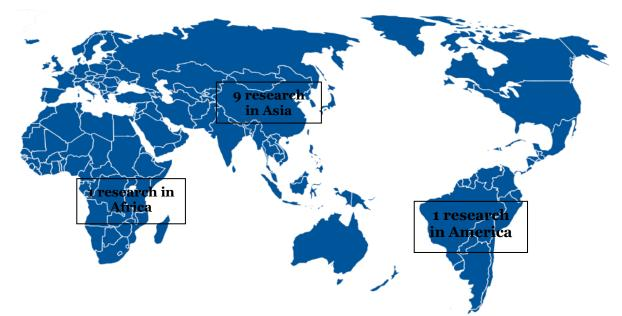


Figure 2. Research area

Author	Criteria												
(Year)	1	2	3	4	5	6	7	8	9	10	11	 L	
Arablou et al., 2014	1	1	1	1	1	1	0	0	1	1	1	9	
Arzati et al., 2017	1	1	1	1	1	1	0	0	1	1	1	9	
Carvalho et al., 2020	1	1	1	1	1	1	0	0	1	1	1	9	
El Gayar et al., 2019	1	1	0	0	1	1	1	0	1	1	1	8	
Elsaadany et al., 2021	1	1	0	1	1	1	1	0	1	1	1	9	
Gholinezhad et al., 2020	1	1	1	1	1	1	0	0	1	1	1	9	
Khandouzi et al., 2015	1	1	1	1	1	1	0	0	1	1	1	9	
Mahluji et al., 2013	1	1	1	1	1	1	0	0	1	1	1	9	
Mozaffari-Khosravi et al., 2014	1	1	1	1	1	1	0	0	1	1	1	9	
Rahimlou et al., 2019	1	1	1	1	1	1	1	0	1	1	1	10	
Shidfar et al., 2015	1	1	1	1	1	1	1	0	1	1	1	10	

Author Name and Year	Country	Study Design	Total of Sample	P Population	I Intervention	C Compa rison	O Outcome
Arablou <i>et al.</i> , 2014	Iran	RCT	I=33 C=30	Type 2 DM patients	1.6 g ginger powder/day for 12 weeks	placebo	GDP and HbA1c
Arzati <i>et al.</i> , 2017	Iran	RCT	I=23 C=22	Type 2 DM patients	2 g ginger powder/day for 10 weeks	placebo	GDP and HbA1c
Carvalho <i>et al.</i> , 2020	Brazil	RCT	I=47 C=56	Type 2 DM patients	1.2 g ginger powder/ day for 90 days	placebo	GDP and HbA1c
El Gayar <i>et al.</i> , 2019	Mesir	RCT	I=40 C=40	Type 2 DM patients	1.8 g ginger powder/ day for 8 weeks	placebo	GDP and HbA1c
Elsaadany <i>et al.</i> , 2021	Saudi Arabia	RCT	I=11 C=11	Type 2 DM patients	3 g ginger powder/ day for 8 weeks	placebo	GDP and HbA1c
Gholinezhad <i>et al.</i> , 2020	Iran	RCT	I=21 C=21	Type 2 DM patients	2 g ginger powder/ day for 8 weeks	placebo	GDP and HbA1c
Khandouzi <i>et al.</i> , 2015	Iran	RCT	I=22 C=19	Type 2 DM patients	2 g ginger powder/day for 12 weeks	placebo	GDP and HbA1c
Mahluji <i>et al</i> ., 2013	Iran	RCT	I=28 C=30	Type 2 DM patients	2 g ginger powder/ day for 8 weeks	placebo	GDP and HbA1c
Mozaffari-Khosravi <i>et al.</i> , 2014	Iran	RCT	I=40 C=41	Type 2 DM patients	3 g ginger powder/ day for 8 weeks	placebo	GDP and HbA1c
Rahimlou <i>et al.</i> , 2019	Iran	RCT	I=19 C=18	Type 2 DM patients	2 g ginger powder/ day for 12 weeks	placebo	GDP
Shidfar <i>et al.,</i> 2015	Iran	RCT	I=22 C=23	Type 2 DM patients	3 g ginger powder/ day for 12 weeks	placebo	GDP and HbA1c

 Table 2. Description of the primary studies that were included in the meta-analysis

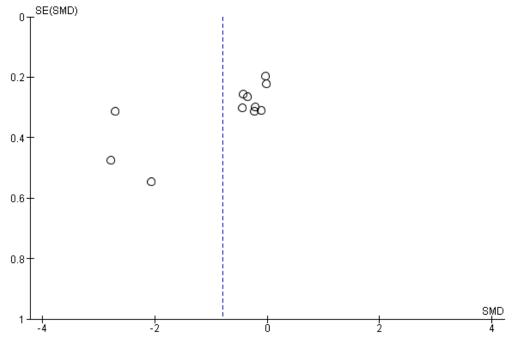
	Ginge	r Powd	er	Pla	acebo			Std. Mean Difference	Std. Mean Difference
Study or Subgroup	Mean	SD	Total	Mean	SD	Total	Weight	IV, Random, 95% Cl	IV, Random, 95% Cl
Arabiou et al., 2014	121.9	37.4	33	145	68.4	30	9.6%	-0.42 [-0.92, 0.08]	
Arzati et al., 2017	144	65.3	23	173	63.9	22	9.2%	-0.44 [-1.03, 0.15]	
Carvalho et al., 2020	174.05	64.1	47	175.98	72.57	56	9.9%	-0.03 [-0.42, 0.36]	-+-
El Gayar et al., 2019	120.88	9.06	40	151.7	13.23	40	9.2%	-2.69 [-3.30, -2.08]	_ _
Elsaadany et al., 2021	144.5	8.7	11	180.8	22.4	11	7.3%	-2.06 [-3.13, -0.98]	
Gholinezhad et al., 2020	166.19	56.83	21	172.28	48.28	21	9.2%	-0.11 [-0.72, 0.49]	
Khandouzi et al., 2015	142.09	47.9	22	157.1	81.83	19	9.2%	-0.22 [-0.84, 0.39]	
Mahluji et al., 2013	147	23	28	159	42	30	9.5%	-0.35 [-0.87, 0.17]	
Mozaffari-Khosravi et al., 2014	153.12	48.34	40	153.73	50.57	41	9.8%	-0.01 [-0.45, 0.42]	-+-
Rahimlou et al., 2019	82.87	6.02	19	98.79	5.18	18	7.9%	-2.77 [-3.70, -1.84]	
Shidfar et al., 2015	142.09	47.9	22	157.1	81.83	23	9.3%	-0.22 [-0.81, 0.37]	
Total (95% CI)			306			311	100.0%	-0.79 [-1.32, -0.26]	◆
Heterogeneity: Tau ² = 0.70; Chi ² = 94.45, df = 10 (P < 0.00001); l ² = 89%									-4 -2 0 2 4
Test for overall effect: Z = 2.91 (F	r = 0.004)								Ginger Powder Placebo

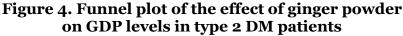
a. Forest plot of Zingiber officinale powder on fasting blood sugar levels

Figure 3. Forest plot of the effect of ginger powder on GDP levels in type 2 DM patients

Figure 3 shows that ginger powder is effective in reducing GDP levels in patients with type 2 diabetes. Type 2 DM patients who received ginger powder experienced a decrease in GDP levels of 0.79 units lower than patients with type 2 diabetes who received a placebo and was statistically significant (Standardized Mean Difference = -0.79; 95% CI= -1.32 to -0.26; p=0.004). The heterogeneity of the research data shows I^2 = 89% so that the distribution of the data is declared heterogeneous (random effect model).

b. Funnel plot of Zingiber officinale powder on fasting blood sugar levels





Based on Figure 4, there is a publication bias which is indicated by the asymmetry of the right and left plots, where 8 plots are on the right and 3 plots are on the left. The plot on the right of the graph appears to have a standard error (SE) between 0.2 and 0.4. The plot on the left of the graph appears to have a standard error (SE) between 0.3 and 0.6.

c. Forest plot of Zingiber officinale powder on HbA1c . levels

	Ginge	r Pow	der	Pl	Placebo Std. Mean Difference		Std. Mean Difference	Std. Mean Difference	
Study or Subgroup	Mean	SD	Total	Mean	SD	Total	Weight	IV, Fixed, 95% Cl	IV, Fixed, 95% Cl
Arablou et al., 2014	7.3	1.3	33	8.6	2.2	30	10.5%	-0.72 [-1.23, -0.21]	
Arzati et al., 2017	6.92	1.93	23	7.72	2.08	22	7.8%	-0.39 [-0.98, 0.20]	+
Carvalho et al., 2020	8.14	1.81	47	8.29	1.86	56	18.2%	-0.08 [-0.47, 0.31]	
El Gayar et al., 2019	6.94	0.38	40	7.26	0.45	40	13.2%	-0.76 [-1.22, -0.31]	_
Elsaadany et al., 2021	8.77	0.4	11	9.01	0.5	11	3.8%	-0.51 [-1.36, 0.34]	
Gholinezhad et al., 2020	7.84	1.48	21	8.18	1.02	21	7.4%	-0.26 [-0.87, 0.35]	
Khandouzi et al., 2015	6.6	1.26	22	7.32	1.32	19	7.0%	-0.55 [-1.17, 0.08]	
Mahluji et al., 2013	6.7	1.4	28	6.8	1.5	30	10.3%	-0.07 [-0.58, 0.45]	
Mozaffari-Khosravi et al., 2014	7.7	1.7	40	8.2	1.9	41	14.3%	-0.27 [-0.71, 0.16]	
Shidfar et al., 2015	6.6	1.26	22	7.3	1.32	23	7.7%	-0.53 [-1.13, 0.06]	
Total (95% CI)			287			293	100.0%	-0.38 [-0.55, -0.22]	•
Heterogeneity: Chi ² = 9.06, df = 9	9 (P = 0.4	43); I ² =	:1%					_	
Test for overall effect: Z = 4.57 (F	, ≤ 0.000	01)							-2 -1 0 1 2 Ginger Powder Placebo
		,							Ginger Powder Placebo

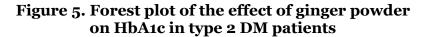
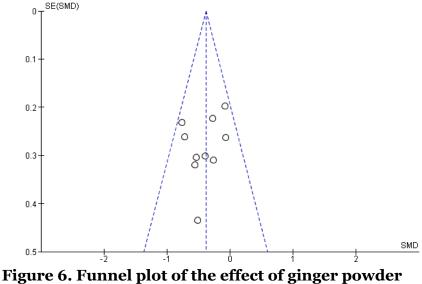


Figure 5 shows that ginger powder is effective in reducing HbA1c levels in patients with type 2 diabetes. Type 2 DM patients who received ginger powder experienced a decrease in HbA1c levels 0.38 units lower than type 2 DM patients who received **d** Funnel plot of Zingiber officinale pow placebo and was statistically significant (Standardized Mean Difference= -0.38; 95% CI= -0.55 to -0.22; p<0.001). The heterogeneity of the research data shows I²= 1% so that the distribution of the data is declared homogeneous (fixed effect model).

d. Funnel plot of Zingiber officinale powder on HbA1c levels



on HbA1c levels in type 2 DM patients

Based on Figure 6, there is a publication bias which is indicated by the asymmetry of the right and left plots, where there are 4 plots on the right and 5 plots on the left and there is 1 plot that touches the line. The plot on the right of the graph appears to have a standard error (SE) between 0.1 and 0.4. The plot on the left of the graph appears to have a standard error (SE) between 0.2 and 0.5.

DISCUSSION

Estimates of the combined effect of the effect of Zingiber officinale powder on patients with type 2 diabetes mellitus were processed using RevMan 5.3. The forest plot provides an overview of the information from each of the studies examined in the meta-analysis and estimates of the overall results. A funnel plot is a plot that depicts the approximate size of the effect of each study on an estimate of its accuracy which is usually standard error or standard error. (Murti, 2018).

The Effect of Zingiber officinale powder on GDP levels in type 2 DM patients

Based on the results of the analysis of 11 primary research articles, it showed that ginger powder was effective in reducing the GDP levels of type 2 DM patients. (Standardized Mean Difference = -0.79; 95% CI= -1.32 to -0.26; p=0.004). The heterogeneity of the research data shows $I_2 = 89\%$ so that the distribution of the data is declared heterogeneous (random effect model). There are 3 primary studies that show significant value on the forest plot, which is indicated by not touching the horizontal line of each study with the vertical line on the forest plot, including the research of El Gayar et al. (2019), Elsaadany et al. (2021), and Rahimlou et al., (2019). The other eight studies even though showed insignificant results but the average GDP in the intervention group all decreased so that in total from the forest

plot results there was a significant decrease in GDP levels in the intervention group compared to placebo. This significant value is influenced by several factors, including in all primary study groups the average value in the intervention group is smaller than the placebo group so that the cumulative SMD leads to intervention. The results of this study are in line with the research conducted by Ebrahimzadeh et al., (2022) which proved that the administration of ginger powder can reduce the GDP levels of type 2 DM patients. However, this study is not in line with the research conducted by Huang et al., (2019) which states that ginger powder has no significant effect on GDP levels in type 2 DM patients.

The results of this study are in line with the RCT research conducted by El Gayar et al., (2019), Rahimlou et al., (2019), and Shidfar et al., (2015) on type 2 DM patients who received ginger powder experienced a decrease in GDP. significantly compared to those receiving placebo. Another study by Ebrahimzadeh et al., (2022) also proved that the administration of ginger powder can reduce GDP levels in type 2 DM patients. However, this study is not in line with the RCT research conducted by Arablou et al., (2014), Arzati et al., (2017), Carvalho et al., (2020), Gholinezhad et al., (2020), Khandouzi et al., (2015), Mahluji et al., (2013), Mozaffari-Khosravi et al., (2014), and another study by Huang et al., (2019) which stated that ginger powder had no significant effect on GDP levels in type 2 DM patients.

The Effect of Zingiber officinale powder on HbA1c levels in type 2 DM patients

Based on the results of the analysis of 10 articles, it showed that ginger powder was effective in reducing HbA1c levels in type 2 DM patients. Type 2 DM patients who received ginger powder experienced a decrease in

HbA1c levels 0.38 units lower than those who received placebo and was statistically significant (Standardized Mean Difference = -0.38 ; 95% CI= -0.55 to -0.22; p<0.001). The heterogeneity of the research data shows $I_2 = 1\%$ so that the distribution of the data is declared homogeneous (fixed effect model). There are 2 primary studies that show significant value in forest plots, namely Arablou et al., (2014) and El Gavar et al. (2019). The other eight studies even though showed insignificant results, but the average results of HbA1c levels in the intervention group all decreased so that in total from the forest plots there was a significant decrease in HbA1c levels in the intervention group compared to placebo. The results of this study are in line with research conducted by Ebrahimzadeh et al., (2022) and Huang et al., (2019) which proved that the administration of ginger powder can reduce HbA1c levels in type 2 DM patients. Ginger powder for 8-12 weeks in type 2 DM patients can reduce HbA1c levels compared to placebo.

The results of this study are in line with RCT studies conducted by El Gayar et al., (2019), Shidfar et al., (2015), Arablou et al., (2014), Gholinezhad et al., (2020), and other studies. by Ebrahimzadeh et al., (2022) and Huang et al., (2019) who proved that the administration of ginger powder can reduce HbA1c levels in type 2 DM patients. This provides stronger evidence that the administration of ginger powder for 8-12 weeks in Type 2 DM patients can lower HbA1c levels compared to placebo. But this study gives different results to the research conducted by Arzati et al., (2017), Carvalho et al., (2020), Khandouzi et al., (2015), Mahluji et al., (2013), and Mozaffari. -Khosravi et al., (2014) which stated that giving ginger powder to type 2 DM patients did not significantly affect HbA1c levels.

AUTHOR CONTRIBUTION

Fajar Novianto is the main researcher who selects topics, searches for, and collects research data. Didik Tamtomo and Hanung Prasetya played a role in analyzing data and reviewing research documents.

CONFLICT OF INTEREST

There is no conflict of interest in this study.

FUNDING AND SPONSORSHIP

This study is self-funded.

ACKNOWLEDGEMENT

We thank the journal databases PubMed, Science Direct, Springerlink and Google Scholar.

REFERENCE

- Akash MSH, Rehman K, Tariq M, Chen S (2015). Zingiber officinale and type 2 diabetes mellitus: Evidence from experimental studies. Crit Rev Eukar Gene. 25(2): 91–112. Doi: 10.1615/-CritRevEukaryotGeneExpr.20150133-58.
- ADA. (2010). Diagnosis and classification of diabetes mellitus. Diabetes Care. 33 (SUPPL. 1). Doi: 10.2337/dc10-S062.
- Arablou T, Aryaeian N, Valizadeh M, Sharifi F, Hosseini A, Djalali M (2014). The effect of ginger consumption on glycemic status, lipid profile and some inflammatory markers in patients with type 2 diabetes mellitus. Int J Food Sci Nutr. 65(4): 515–520. Doi: 10.3109/0963\7486.2014.880671
- Arzati MM, Honarvar NM, Saedisomeolia A, Anvari S, Effatpanah M, Arzati RM, Yekaninejad MS, et al. (2017). The effects of ginger on fasting blood sugar, hemoglobin A1c, and lipid profiles in patients with type 2 diabetes. Int J Endocrinol Metab. 15(4): 1–6. Doi: 10.5812/ijem.57927

- Carvalho GCN, Lira-Neto JCG, Araújo MFM, de Freitas RWJF, de Zanetti ML, Damasceno MMC (2020). The effectiveness of ginger in reducing metabolic levels in people with diabetes: a randomized clinical trial. Rev Lat Am Enfermagem. 28: e3369. Doi: 10.1590/1518-8345.3870.3369
- Ebrahimzadeh A, Mirghazanfari SM, Hazrati E, Hadi S, Milajerdi A (2022). The effect of ginger supplementation on metabolic profiles in patients with type 2 diabetes mellitus: A systematic review and meta-analysis of randomized controlled trials. Complement Ther Med. 65 (May): 102802. Doi: 10.1016/J.CTIM.2022.102802
- El Gayar MH, Aboromia MMM, Ibrahim NA, Abdel Hafiz MH (2019). Effects of ginger powder supplementation on glycemic status and lipid profile in newly diagnosed obese patients with type 2 diabetes mellitus. Obes Med. 14(9): 100094. Doi: 10.1016/j.obmed.2019.100094.
- Elsaadany MA, AlTwejry HM, Zabran RA, AlShuraim SA, AlShaia WA, Abuzaid OI, AlBaker WI (2021). Antihyperglycemic Effect of Fenugreek and Ginger in Patients with Type 2 Diabetes: A Double-Blind, Placebo-controlled Study. Curr Nutr Food Sci. 18(2): 231–237. Doi: 10.2174/1573401317-666210706121806.
- Gholinezhad H, Bazyar H, Rashidi H, Salehi P, Haghighi-zadeh MH, Javid AZ (2020). Using ginger supplement in adjunct with non-surgical periodontal therapy improves metabolic and periodontal parameters in patients with type 2 diabetes mellitus and chronic periodontitis: A double-blind, placebo-controlled trial. J Herb Med. 20: 100315. Doi: 10.1016/j.hermed-.2019.100315.

- Huang FY, Deng T, Meng LX, Ma XL (2019). Dietary ginger as a traditional therapy for blood sugar control in patients with type 2 diabetes mellitus: A systematic review and meta-analysis. Medicine. 98(13): e15054. Doi: 10.1097/MD.00000000015054.
- IDF (2021). IDF Diabetes Atlas 10th edition. https://diabetesatlas.org/idfawp/resource-files/2021/07/IDF_Atlas-_10th_Edition_2021.pdf. Accessed in February 2, 2022.
- Kemenkes RI (2019). Riskesdas (Riset Kesehatan Dasar) 2018. Jakarta: Badan Penelitian dan Pengembangan Kesehatan Kementerian Kesehatan RI.
- Kemenkes RI (2020). Tetap produktif, cegah dan atasi diabetes mellitus (Stay Productive, Prevent And Overcome Diabetes Mellitus). Jakarta: Pusat Data dan Informasi Kementrian Kesehatan RI.
- Khandouzi N, Shidfar F, Rajab A, Rahideh T, Hosseini P, Taheri MM (2015). The Effects of Ginger on Fasting Blood Sugar, Hemoglobin A1c, Apolipoprotein B, Apolipoprotein A-I and Malondialdehyde in Type 2 Diabetic Patients. Iran J Pharm Res. 14(1): 131. Doi: 10.22037/ijpr.2015.1632.
- Mahluji S, Attari VE, Mobasseri M, Payahoo L, Ostadrahimi A, Golzari SE (2013). Effects of ginger (*Zingiber officinale*) on plasma glucose level, HbA1c and insulin sensitivity in type 2 diabetic patients. Int J Food Sci Nutr. 64(6): 682–686. Doi: 10.3109/0963-7486.2013.775223.
- Mozaffari-Khosravi H, Talaei B, Jalali BA, Najarzadeh A, Mozayan MR (2014). The effect of ginger powder supplementation on insulin resistance and glycemic indices in patients with type 2 diabetes: A randomized, doubleblind, placebo-controlled trial. Com-

plement Ther Med. 22(1): 9–16. Doi: 10.1016/j.ctim.2013.12.017

- Murti B. (2018). Prinsip dan Metode Riset Epidemiologi. Colomadu: Bintang Fajar Offsite.
- PERKENI (2019). Pengelolaan Dan Pencegahan Diabetes Melitus Tipe 2 Dewasa di Indonesia (Management and Prevention of Type 2 Diabetes Mellitus in Indonesia). In Perkumpulan Endokrinologi Indonesia. PB PER-KENI. https://pbperkeni.or.id/wpcontent/uploads/2021/06/Pedoman-Pengelolaan-DM-Tipe-2-Dewasa-di-Indonesia-eBook-PDF.pdf. Accessed in February 2, 2022.
- Petersmann A, Müller-Wieland D, Müller UA, Landgraf R, Nauck M, Freckmann G, Heinemann L, et al. (2019). Definition, Classification and Diagnosis of Diabetes Mellitus. Exp Clin Endocrinol Diabetes. 127(S01): S1–S7. Doi: 10.1055/a-1018-9078.
- Rahimlou M, Yari Z, Rayyani E, Keshavarz SA, Hosseini S, Morshedzadeh N, Hekmatdoost A (2019). Effects of ginger supplementation on anthropometric, glycemic and metabolic parameters in subjects with metabolic syndrome: A randomized, doubleblind, placebo-controlled study. J Diabetes Metab Disord. 18(1): 119– 125. Doi: 10.1007/s40200-019-003-97-z.
- Shidfar F, Rajab A, Rahideh T, Khandouzi N, Hosseini S, Shidfar S (2015). The effect of ginger (Zingiber officinale) on glycemic markers in patients with type 2 diabetes. J Complement Integr Med. 12(2): 165–170. Doi: 10.1515/jcim-2014-0021.
- WHO (2021). Diabetes. World Health Organization. https://www.who.int/newsroom/fact-sheets/detail/diabetes. Accessed in December, 2021.